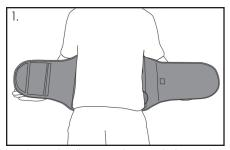
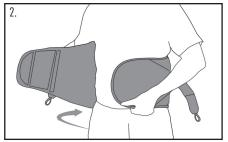
Warnings and Instructions: Review carefully, proper application is required

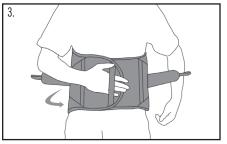
⚠ Warning: This device will not prevent or eliminate risk of injury. Do Not Overtighten. If swelling, pain, skin irritation, or an unusual reaction occurs, discontinue use immediately and consult your medical professional. Care: Hand wash using mild soap. Rinse thoroughly. Air dry only. Do not tumble dry.



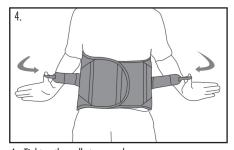
1. Release side pull straps, and position the brace with the back posterior panel centered over the lumbar area.



2. Stretch out right side of brace to its furthest extension. Snugly secure right panel over left panel.



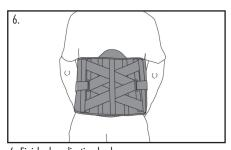
3. Center brace. The front plastic panel should be centered over the abdomen.



4. Tighten the pull straps and secure.



5. Finished application.



6. Finished application back.



ew Application Video © 2017 Weber Orthopedics Inc.
DBA Hely & Weber all rights reserved

1185 E Main St., Santa Paula, California 93060 California: 800-221-5465, National: 800-654-3241 International: 805-525-4244, fax: 805-933-2348 U.S. fax: 800-559-5975, www.hely-weber.com

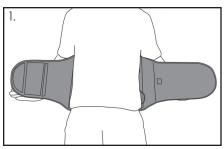


Rev C 4/15

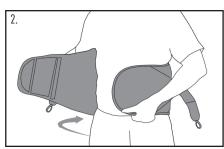
Twin V LSO

Warnings and Instructions: Review carefully, proper application is required

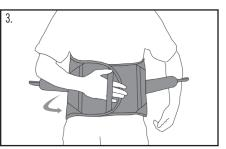
⚠ Warning: This device will not prevent or eliminate risk of injury. Do Not Overtighten. If swelling, pain, skin irritation, or an unusual reaction occurs, discontinue use immediately and consult your medical professional. Care: Hand wash using mild soap. Rinse thoroughly. Air dry only. Do not tumble dry.



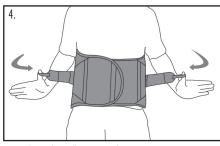
1. Release side pull straps, and position the brace with the back posterior panel centered over the lumbar area.



2. Stretch out right side of brace to its furthest extension. Snugly secure right panel over left panel.



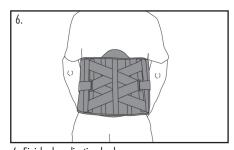
3. Center brace. The front plastic panel should be centered over the abdomen.



4. Tighten the pull straps and secure.



5. Finished application.



6. Finished application back.



© 2017 Weber Orthopedics Inc.
DBA Hely & Weber all rights reserved



